

MODEL SPECIFIC GUIDE

D-Ring Hinge Version

Model 2050 Ford Explorer Sport Trac 2000-2005



Sport Trac Bracket Kit


A: Gas Struts

B: Front Mounting Brackets

C: Rear Mounting Brackets

D: Ball Studs and

Mounting hardware



For Warranty Issues, Contact UnderCover Directly (866) 900-8800 www.undercoverinfo.com



MODEL SPECIFIC GUIDE D-Ring Hinge Version Model 2050 Ford Sport Trac 2000-2005

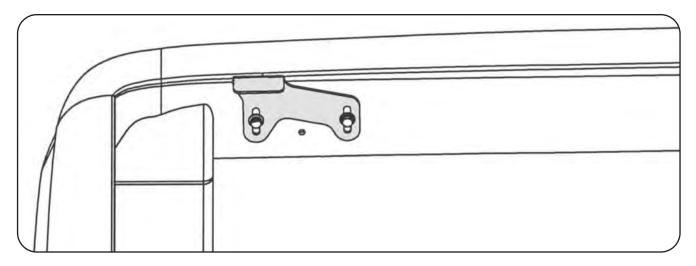
NOTE: INSTALL REQUIRES 10mm SOCKET

RE: Step 2 on the Quick Start Guide

Install each rear bracket as shown using the bolts, lock washers and flat washers provided, use the existing holes in the bedside. The brackets are left and right specific and the lock tab should go closest to the tailgate.



Warning! Be sure not to overtighten the mounting bolts. Doing so could shear off the bolt heads, creating a difficult procedure to remove the remaining thread.



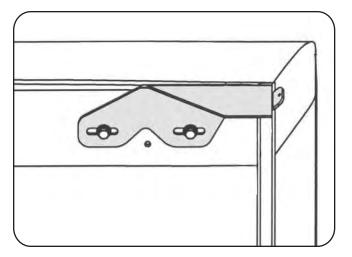
RE: Step 3 on the Quick Start Guide

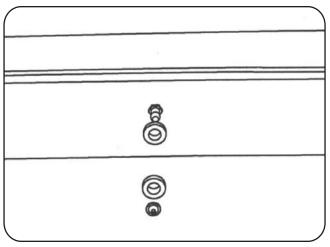
Install each front bracket as shown using the bolts, lock washers and flat washers provided, use the existing holes in the bedside. The spiral ring tab should be mounted towards the cab.

Remove the upper bolt located towards the center of the bedside. Install the ball stud, lock washer and flat washer. Warning: DO NOT overtighten ball stud.



Warning! Be sure not to overtighten the mounting bolts. Doing so could shear off the bolt heads, creating a difficult procedure to remove the remaining thread.





UnderCover, Inc. P.O. Box 620 Rogersville, MO 65742 (417) 753-8000 (866) 900-8800 www.undercoverinfo.com sales@undercoverinfo.com